



940EV4BLOCK

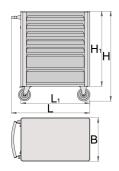


配置文件



- 材料:金属板材
- lock with key included also foam keyring
- 新的安全□□系□,防止抽□同□打开。当一个抽□打开□,所有其他的抽□都是上□状□,不能同□打开。
- □□□125mm,提搞灵活性和□定性
- 抽□开关□便,允□使用者同□拉开不同□格的抽□

- 合成材料制成的□□有助于抽□和工具防□防震
- 抽□□□装置防止抽□意外滑开
- 可添加挂件
- 固定配件用□□螺母安装在工具□内
- 无□静□□□能力:1600公斤
- 00000:50000
- 每[]抽[][荷能力:45公斤
- 7个抽□(五个尺寸□563x365x70mm, □□□□□563x410x150mm)
- 手柄和□□的基本尺寸□L760×W440×H895mm
- 抽□□容量:140升
- 抽□兼容SOS工具托□1/3,2/3,3/3



	L	В	Н	L1	H1	å
625000	800	440	923	700	768	57000

^{*} Images of products are symbolic. All dimensions are in mm, and weight in grams. All listed dimensions may vary in tolerance.

Accessories



欧□工具箱 - 3□抽□



欧□工具箱 - 4□抽□



940EV工具架



940EV000





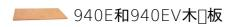


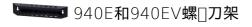


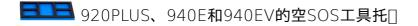






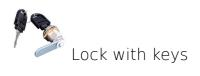






920PLUS, 940E和940EV的SOS泡沫工具[]

配件



Ball-bearing slide for tool carriage with BLOCK system, set of 1 pair



Safety tips





 Lock all your drawers before trying to roll the tool carriage into a new work area. Don't open two or more drawers at the same time, there is high chance of it tipping over.

- Set the brakes on the locking casters after you have rolled the cabinet to your work area.
- Treat you tool carriage, tool chests, or tool boxes with respect.
- Always follow the prescribed max load capacity of individual drawers and the carriage as a whole.
- Always put heavier objects in the bottom drawers
- Always close drawers when not in use.
- Always follow manufacturer manual instructions regarding assembly and repair of your tools.

- Don't throw tools into drawer, always put the tools in.
- Don't use an opened drawer as a working surface.
- Don't clean a lacquered surface with a solvent cleaner.
- Don't pull a tool carriage as you won't be able to see where you are headed. Push it in front of you so you can see where you are going.
- Don't stack a tool carriage with too many extra chests or tool trays; it may tip over at the most unexpected time.
- Don't roll a tool carriage with loose tools or parts on top of the carriage.
- Don't roll a tool carriage too quickly; a pot hole in the floor or some hardware on the floor may cause an accident.
- Don't overload the drawers; if you haven't got room for all of your tools, you need a larger tool carriage.
- Don't open up too many loaded drawers at a time; close each drawer before opening up another. Heavily loaded opened drawers are an invitation to tipping.

Frequently asked questions

What does it mean if the tool carriage has the word BLOCK on the item label? This means that it has a system of guides that makes it impossible to have two drawers open at the same time.